1_Selection of the Best Educational Application by Herbertus Yulianton

Submission date: 10-Apr-2023 03:08PM (UTC+0700) Submission ID: 2060399771 File name: 1_Selection_of_the_Best_Educational_Application.pdf (759.21K) Word count: 2773 Character count: 14312



Asian Journal of Research in Computer Science

14(4): 175-183, 2022; Article no.AJRCOS.94211 ISSN: 2581-8260

Selection of the Best Educational Application Based on Android with SMART Method (Simple Multi Attribute Rating Technique)

Felix Andreas Sutanto ^{a*}, Heribertus Yulianton ^a and Kristophorus Hadiono ^a

^a Fakultas Teknologi Informasi Dan Industri, Universitas Stikubank, Indonesia.

Authors' contributions

This work was carried out in collaboration among all authors. All authors read and approved the final manuscript.

Article Information

DOI: 10.9734/AJRCOS/2022/v14i4301

Open Peer Review History:

This journal follows the Advanced Open Peer Review policy. Identity of the Reviewers, Editor(s) and additional Reviewers, peer review comments, different versions of the manuscript, comments of the editors, etc are available here: https://www.sdiarticle5.com/review-history/94211

> Received 01 October 2022 Accepted 03 December 2022 Published 09 December 2022

Original Research Article

ABSTRACT

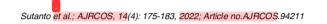
Aims: Android system is widely chosen by smartphone users in Indonesia. One of the reasons for its popularity is the large number of free applications supported by Google Play Store. The large number of applications on the Google Play Store provide many choices for the needs of the community. But sometimes, this actually makes people have difficulty in choosing an application they need. This research will create a decision support system (DSS) in choosing the best application, so that it can help the community in choosing the application they need.

Methodology: The factors used in choosing include rating, file size, compatibility and others. The method used to determine the best application in this research is the SMART (Simple Multi Attribute Rating Technique) method. This method can be used to support decisions in choosing between several alternatives. The implementation is made web-based with the PHP language to make it easier for the public to access this system.

Results: The result of this research is the ranking of educational applications based on the criteria of rating, reviews, size and installs that can be taken into consideration by users in choosing applications.

Conclusion: SMART method can be used easily to generate application rankings. The results of data processing may change if the priority or weight of a criterion changes.

*Corresponding author: E-mail: felix@edu.unisbank.ac.id;



Keywords: Smart; application; android; playstore; decision support system.

1. INTRODUCTION

The large number of applications on the Google Play Store provide many choices for people's needs. But sometimes, this actually makes people have difficulty in choosing an application they need. This study implements a decision support system in choosing the best educational category Android application, so that it can help the community in choosing the applications they need. The factors used in choosing include rating, file size (size), user reviews and the number of installations of the application (install).

The method used to determine the best application in this research is SMART (Simple Multi Attribute Rating Technique). This method can be used to support decisions in choosing between several alternatives. This method has also been used in several Decision Support System Research, including the decision making of prospective blood donors [1], acceptance of Competency Based Training participants [2], determination of final disposal sites [3], recipients of aid funds [4], recruitment of computer laboratory assistants [5], selection of exemplary employees [6], and determining business viability [7]. Whereas decision support systems for application selection cases have been carried out to select browsers [8], social media applications [9] and Android games for early childhood [10].

2. METHODOLOGY

Data collection in this study was carried out by means of observation and literature study. In this study, data were obtained from Google Play Store. The data accommodates application data on the Google Play Store in 2021. In that data, there are 9660 applications with various types of categories.

In this study, the methods used for system design include:

- Analysis: At this stage, the most appropriate problem-solving alternatives are sought to overcome the existing problems. Make an alternative selection according to system requirements.
- b) Design: Designing a troubleshooting system to determine operating steps, procedures, as well as making a comprehensive system design that includes databases and system interfaces.

- c) Implementation: Implementation of the system that has been made, in accordance with the specifications specified in the system design.
- d) Testing: After the program is completed, the next step is to test the application.

3. RESULTS AND DISCUSSION

Simple Multi Attribute Rating (SMART) is more widely used because of its simplicity in responding to the needs of decision makers and the way it analyzes responses. The analysis involved is transparent so that this method provides a high understanding of the problem and is acceptable to decision makers [11]. The SMART method has several stages as follows:

- 1. Determine the alternatives and criteria to be used.
- Give weight to each criterion with a scale of 1-100, then normalize by comparing the weight value with the total weight value.
- 3. Conduct alternative assessments for each criterion.
- 4. Calculate the utility value as in the formula 1

$$U_i(a_i) = 100 \ \frac{(c_{max} - c_{out})}{(c_{max} - c_{min})} x \ 100\%$$
(1)

 Calculate the final value by multiplying the number of normalization results with the results of the normalization of the criteria weights and then adding them up.

3.1 Application Data

In this study, application data contains information like App, Category, Rating, Reviews, Size, Installs, Type, Price, Content Rating, Genres, Last Updated, Current Version, and Android Ver. The data contains various categories of applications, but this study will only examine applications that have an educational category. The attributes used are application name, rating, reviews, size and installs. The number of application data that has the education category is 81 data. Example data can be shown in Fig. 1.

Based on the application data, it can be analyzed the distribution of data groups based on ratings, reviews, sizes and installs.The grouping analysis can be shown in Table 1 - 4 and the diagram in Fig. 2.

	•		
Sutanto	et al.; AJRCOS,	14(4): 175-183,	2022; Article no.AJRCOS.94211

Fil	Home Ins	ert Page Layout Formulas Data	Review	View	Nitro Pro	googleplayst	0162-031	r - micros	OIL EXCEL			
Ê	Cut	Calibri • 11 • A* A*	• = <u>=</u>		Wrap Text	Gen	eral		•	3		
Past	° 🛷 Format Painter	B Z ∐ - ⊞ - 🎂 - 🗛 - ■		律律 [Merge & C	enter = 📑	- %	, 18	Condit Format	tional Form ting * as Tal Styles		Inse
		· (a fx		Angrimeri		9	NUM	Vei	9	adies		
	A	В	с	D	E	F	_	G	н	1	1	k
	10 App		Rating	Reviews	Size	Installs		Rating	Reviews	Size	Installs	
2	1 ABC Preschoo	l Free	3,8	27.57	2 25		0.000	50			50	
3	2 Blinkist - Nor	fiction Books	4,1		3 13	1.000	0.000	50		50	50	
4	3 busuu: Learn	Languages - Spanish; English & More	4,3	206.532	2 21	10.000	0.000	75	100	25	100	
5	4 C Programmi	ng	4,3	22.25	1,8	1.000	0.000	75	100	100	50	
6	5 C++ Program	ning	4,3	11.90	1,8	1.000	0.000	75	75	100	50	
7	6 C++ Tutorials		4,1	354	3 1,9	50	0.000	50	25	100	50	
8	7 Cars Coloring	Pages	4,4	1.09) 49	1.000	0.000	75	25	25	50	
9	8 Chegg Study	Homework Help	4,3	14.70	21	1.000	0.000	75	75	25	50	
10	9 ClassDojo		4,4	148.54	9 59	10.000	0.000	75	100	25	100	
11	10 Common Cor	e	4	83	5 15	100	0.000	50	25	50	50	
12	11 Dinosaurs Co	loring Pages	4,4	39	41	500	0.000	75	25	25	50	
13	12 EasyBib: Citat	ion Generator	3,5	1.40	5 7,3	100	0.000	25	25	75	50	
14	13 Edmodo		4,1	200.05	3 18	10.000	0.000	50	100	50	100	
15	14 edX - Online	Courses by Harvard; MIT & more	4,6	32.38	0 10	1.000	0.000	75	100	50	50	
16	15 English Comr	nunication - Learn English for Chinese	4,7	2.54	1 18	100	0.000	100	25	50	50	
17	16 English for be		4,6	9.32	L 27	1.000	0.000	75	50	25	50	
18	17 English Gram	marTest	4,8	4.07	5 5,1	500	0.000	100	25	75	50	
19	18 English speak		4,4					75				
20	19 English with I		4,7	254.51	9 27	5.000	0.000	100	100			
21		is - Buy & sell on campus at a discount	4				0.000	50				
22	21 Free english		4,7					100				
23		ual training game application	4,2	5.74	l 84	1.000	0.000	75	50			
24		rs: Pre-K Number Foundation	4,7			-	1.000	100				
25	24 Game for KID	S: KIDS match'em	4,4	7.00	5 6,9	1.000	0.000	75	50	75	50	

Fig. 1. Google play store data education category

Table 1. Rating distribution

Group	Rating interval	Amount	
1	Over 4.6	1	
2	4.2 - 4.6	16	
3	3.6 - 4.1	49	
4	Less than 3.6	15	

Table 2. Install distribution

Group	Install interval	Amount
1	Over 9,000,000	33
2	1001 - 5,000,000	7
3	500 - 1000	10
4	Less than 500	31

For the purposes of processing data on a decision support system using the SMART method, criteria are needed to be used in calculating rankings. Then give weight to each criterion with a scale of 1-100 and normalize by comparing the weight value with the total weight value.

The weight indicates the priority proposed by the researcher for this educational application case. Researchers give first priority to the rating attribute because this value is obtained from application users who have downloaded and used the application are shown in Table 6. The second priority is install which shows the number of application users are shown in Table 7. For the size attribute, researchers assumes that the smaller the file size will affect the memory owned by the user's device are shown in Table 8. Last

priority is given to reviews attribute, because this is only the opinion of the user, although it shows the user's enthusiasm for the application, which is shown in Table 9. The criteria and weights used in this study are as shown in Table 5.

Table 3. Size distribution

Group	Size interval	Amount
1	Under 5 MB	26
2	5 – 10 MB	22
3	11 – 20 MB	19
4	Above 20 MB	14

Table 4. Reviews distribution

Group	Reviews interval	Amount
1	More than 20,000	2
2	10,000 - 20,000	73
3	1,000 - 10,000	0
4	Less than 1000	6

Table 5. Criteria

No	Criteria	Weight
1	Rating	40
2	Install	30
3	Size	20
4	Reviews	10

To group the value of each criterion, in this study using intervals as in Table 2, Table 3, Table 4 and Table 5. The grouping of values is intended to make it easier for users to input the criteria values for each application.

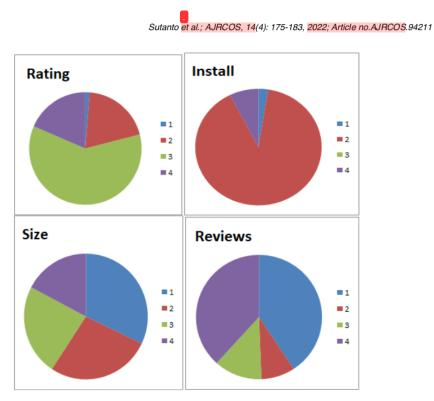


Fig. 2. Distribution chart

Table 6. Rating sub criteria

No	Sub criteria	Value
1	Over 4.6	100
2	4.2 - 4.6	75
3	3.6 - 4.1	50
4	Less than 3.6	25

Table 7. Install sub criteria

No	Sub criteria	Value
1	Over 9,000,000	100
2	1001 - 5,000,000	75
3	500 - 1000	50
4	Less than 500	25

Normalization of criteria is done by comparing the weight value with the total weight value. The results of the normalization of criteria are as in Table 10.

3.2 Implementation of Web-Based Applications

In this study, the ranking calculation process using the SMART method was made web-based using the Hypertext Preprocessor (PHP) language. The need for data processing requires a program to input alternative data, criteria and sub-criteria data and input alternative values based on existing criteria. All input processes are carried out by the admin. Users are only given processing results in the form of a ranking list of applications.

Table 8. Size sub criteria

No	Sub criteria	Value
1	Under 5 MB	100
2	5–10 MB	75
3	11 – 20 MB	50
4	Above 20 MB	25

Table 9. Reviews sub criteria

No	Sub criteria	Value
1	More than 20,000	100
2	10,000 - 20,000	75
3	1,000 - 10,000	50
4	Less than 1000	25

To store and process data, several tables are made to accommodate alternative data, criteria, sub-criteria and alternative assessments. The relation between tables can be shown in Fig. 3.

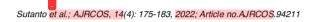


Table 10. Normalization criteria

No	Sub criteria	Value
1	Rating	0.4
2	Install	0.3
3	Size	0.2
4	Reviews	0.1

The web-based application page consists of the main page, alternative data management page, alternative values, criteria normalization, criteria data management, and sub criteria. On the alternative data management page, criteria and sub-criteria are equipped with functions to edit and delete data.

The main page is the page that appears the first time the user accesses the application. This page basically contains menus that can be accessed by the user. The main page display looks like in Fig. 4.

The alternative data page is used to add, edit and delete alternative data for educational applications. To add alternative data, an add button is provided on the alternative data page. If the button is pressed, it will go to the alternative data input form. The main view of this page can be shown as in Fig. 5.

The alternative value page is used to assess alternatives based on the criteria that have been determined in this study. The initial view of the alternative value page can be shown in Fig. 8. To add or start giving an assessment, it is done by selecting the plus button and filling in the alternative name and values given to each category as shown in Fig. 6.

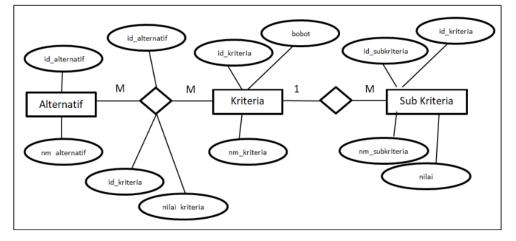
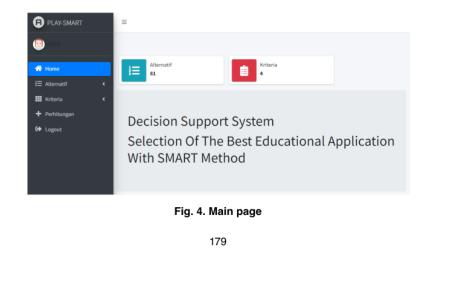


Fig. 3. Entitiy relationship diagram





The criteria data page is used to add criteria, edit and delete criteria. This page can be adjusted by the user when the priority criteria want to be replaced by giving a different weight to the existing value. The total percentage of all criteria actually does not have to be 100% because the application will calculate the normalization of the weights given by the user. The criteria data page can be shown in Fig. 7 while an example of the normalization process can be seen in Fig. 8.

The sub-criteria data page is used to make it easier for users to group criteria values. Based on the grouping of values, each criterion can be grouped to make it easier to classify the value of the criteria. Basically, this page is a detailed value of the existing criteria data. In this Android application selection Decision Support System, each category will be assigned a value between 0-100. The first interval will be given a value of 100, the second interval will be given a value of 75, the third interval will be given a value of 50, and the last interval will be given a value of 25. The assessment is applied to positive criteria, while for negative criteria, the opposite is applied. The sub-criteria page can be shown in Fig. 9. Just like the other pages, the sub-criteria page is also equipped with edit and delete facilities.

The calculation page is used to show the calculation results from SMART. In the last column, a ranking of alternative applications will be displayed. It can help users find out the best application sequence according to the SMART method. The calculation page can be shown in Fig. 10.

PLAY-SMART	=	
	Data Alternatif	
😭 Home	Data Alternatif	+ Tambah
i≡ Alternatif ✓		Search:
O Data Alternatif		
O Nilai Alternatif	↑↓ Alternatif	↑↓ Aksi ↑↓
🗰 Kriteria 🛛 <	1 ABC Preschool Free	Celit Tapus
+ Perhitungan	2 Blinkist - Nonfictio	🖋 Edit
🗭 Logout	3 busuu: Learn Languag	PEdit Hapus
	4 C Programming	P Edit Hapus
	5 C++ Programming	🖋 Edit 🖉 Hapus

Fig. 5. Alternative data page

	Nilai Alternatif							
📸 Home	Nilai Alternatif						+1	ambah
i Alternatif 👻						Search:		
O Data Alternatif O Nilai Alternatif	*• Alternatif	^	Kriteria			ŤÝ	Aksi	↑ ↓
🗰 Kriteria 📢	1 ABC Preschool Free		Kriteria	Nilai			冒 Нари	5
+ Perhitungan			Rating	> 3.6	🖋 Edit			
🕞 Logout			Reviews	> 20000	🖋 Edit			
			Size	> 20	🖋 Edit			
			Install	> 1000	🖋 Edit			

Fig. 6. Alternative values page

Sutanto et al.; AJRCOS, 14(4): 175-183, 2022; Article no.AJRCOS.94211

PLAY-SMART	=				
O	Data Kr	iteria			
😭 Home	Data Krit	teria			+ Tambah
i≡ Alternatif <				Search:	
O Data Kriteria		Kriteria 💠	Bobot (%) *+	Aksi	**
O Hasil Normalisasi Kriteria	1	Rating	50	🖋 Edit 📋 Hapus	
O Sub Kriteria	2	Reviews	20	🖋 Edit 📋 Hapus	
+ Perhitungan	3	Size	20	🖋 Edit 📲 Hapus	
	4	Install	30	🖋 Edit 📲 Hapus	
	Showing 1	to 4 of 4 entries		Previous	1 Next

Fig. 7. Criteria data page

Hasil Normalisa	si Kriteria		
		Search:	
≁⊦	Kriteria 🖴	Normalisasi	44
1	Rating	0.4	
2	Reviews	0.1	
3	Size	0.2	
4	Install	0.3	

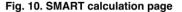
Fig. 8. Normalization criteria

PLAY-SMART	=						
	Sub Kriter	ia					
📸 Home	Sub Kriteria					•	Tambah
i≣ Alternatif <					5	iearch:	
🗰 Kriteria 👻							↑ ↓
O Data Kriteria	◆ Kriteri	a 斗	Sub Kriteria				1+
O Hasil Normalisasi Kriteria	1 Rating		Sub Kriteria	Nilai	Aksi		
O Sub Kriteria			> 4.6	100	✓ Edit Tapus		
+ Perhitungan							
G Logout			> 4.1	75	PEdit Hapus		
			> 3.6	50	🖋 Edit 📲 Hapus		
			< 3.5	25	Fedit Hapus		

Fig. 9. Sub criteria page

Sutanto et al.; AJRCOS, 14(4): 175-183, 2022; Article no.AJRCOS.94211

ADMIN	Alternatif ++	Rating **	Reviews 🐟	Size 🙌	Install 💠	Total 🙌	Rank 🛧
	Alternation	nating	Reviews	5120	matati	rotat	Name -
Home	Learn English with W	41.6666666666667	16.666666666667	16.666666666667	25	100	1
E Alternatif <	Learn Spanish - Espa	41.666666666667	16.666666666667	16.666666666667	12.5	87.5	2
EKriteria <	Math Tricks	31.25	16.666666666667	12.5	25	85.4166666666667	3
Perhitungan	SoloLearn: Learn to	41.666666666667	16.666666666667	12.5	12.5	83.3333333333333	4
▶ Logout	Learn HTML	41.6666666666667	16.666666666667	12.5	12.5	83.3333333333333	5
	Free english course	41.666666666667	16.666666666667	12.5	12.5	83.3333333333333	6
	Learn Java	41.666666666667	16.666666666667	12.5	12.5	83.3333333333333	7
	TED	31.25	16.666666666667	8.333333333333333	25	81.25	8
	Learn SQL	41.666666666667	12.5	12.5	12.5	79.166666666667	9
	ClassDojo	31.25	16.66666666666	4.1666666666667	25	77.083333333333	10



З.

4.

5.

6.

7.

8.

Based on calculations using the SMART method, the best application is the application that has the greatest value. This application has also been given a ranking to make it easier for users to 2. understand this application.

4. CONCLUSION

From the research results, the authors conclude that the SMART method can be used easily to generate application rankings. The results of data processing may change if the priority or weight of a criterion changes. In this study, the results of calculations using the SMART method give a score of 100 with a rating value of 41.6, a review value of 16.6, a size value of 16.6 and an install value of 25.

The input that can be given to improve this research is to adjust the value grouping method for each criterion. This can be done by further researchers to produce good groupings. Alternative data can be upgraded according to the latest conditions so that the number of alternative data is more.

COMPETING INTERESTS

Authors have declared that no competing interests exist.

REFERENCES

 Boy AF, Setiawan D. "Application of the SMART method (Simple Multi Attribute Rating Technique) in decision making of prospective blood donors at the Indonesian red cross (PMI) Tanjung Morawa district." J. Saintikom (Jurnal Sains Manaj. Inform. Dan Komputer). 2019 ;18(2)202.

- Ramadandi S, Adawiyah R, Sumpala AT. "Implementation of the Ahp & SMART Method in the android-based PBK participant admission DSS." J. Sains Dan Inform. 2021;7(2):182–191.
- Windarto YE, Windasari IP, Arrozi MAM. "Implementation of simple multi attribute rating technique for determining final disposal site." J. Pengemb. Rekayasa Dan Teknol. 2019;15(1):12.
- Andani SR. "The Simple Multi Attribute Rating Technique (SMART) method in determining the recipient of Amik Tunas Bangsa Foundation aid funds." J-Sakti (Jurnal Sains Komput. Dan Inform. 2019; 3(2):160.
- Saleh A. "Application of simple multi attribute rating technique exploiting rank method in computer laboratory assistant recruitment decision support system." J. Masy. Telemat. Dan Inf. 2017;8(1):2–6.
- Safrizal M. "Decision support system for selection of exemplary employees with SMART method (Simple Multi Attribute Rating Technique)." J. Coreit. 2015;1(2) 25–29.
- Diana. "Decision support system determining business eligibility." Jurnal Ilmiah Matrik. 2016;18(2):113–124.
- Agustina N. "Browser on android using the Analytical Hierarchy Process (AHP) method." 2014;lii(2):228–236.
- Sari RRP, Agustina N. "Decision analysis of chat application selection for groups on android smartphone users using

Sutanto et al.; AJRCOS, 14(4): 175-183, 2022; Article no.AJRCOS.94211

the Analytic Hierarchy Process (AHP) method." Paradigma. 2017;19(2):131–141.
10. Mu'alimin M, Latipah. "Android game

- selection application decision support system for early childhood." JSII (Jurnal Sist. Informasi). 2021;8(1):24–30.
- Purnamasari Y, Pudjiantoro TH, Nursantika D. "Performance assessment system for exemplary lecturers using the Simple Multi-Attribute Rating Technique (SMART) method." J. Teknol. Elektro. 2017;8(1).

© 2022 Sutanto et al.; This is an Open Access article distributed under the terms of the Creative Commons Attribution License (http://creativecommons.org/licenses/by/4.0), which permits unrestricted use, distribution, and reproduction in any medium, provided the original work is properly cited.

Peer-review history: The peer review history for this paper can be accessed here: https://www.sdiarticle5.com/review-history/94211

1_Selection of the Best Educational Application

ORIGINALITY REPORT			
12% SIMILARITY INDEX	12% INTERNET SOURCES	3% PUBLICATIONS	5% STUDENT PAPERS
MATCH ALL SOURCES (ON	LY SELECTED SOURCE PRINTED)		
6%			
* academicdig	gitallibrary.org		

Exclude quotes	On	Exclude matches	< 2%
Exclude bibliography	On		